DA-820 Series

Intel® 3rd Gen Core™ CPU, IEC-61850, 3U rackmount computer with PRP/HSR card support



Features and Benefits

- IEC 61850-3, IEEE 1613, and IEC 60255 compliant for power substation automation systems
- Intel® Celeron™/Intel® Core™ i3 and i7 CPU and QM77 chipset
- 1 CFast slot for the OS and 4 SATA III slots for storage expansion (supports Intel® RST RAID 0/1/5/10)
- · 6 USB 2.0 ports for high-speed peripherals
- 3 PCle x1 slots and 2 PCl slots for expansion modules
- 1 PCle x16 slot for an additional video card
- Highly reliable design, supporting dual power and PRP/HSR technology (with PRP/HSR expansion module)
- Onboard TPM module for enhanced cybersecurity

Certifications



Introduction

The DA-820 Series is based on the Intel® Celeron™/Intel® Core™ i3 or i7 CPU, and QM77 chipset, which supports the standard x86 OS and comes with 2 VGA ports, 6 USB ports, 4 Gigabit LAN ports, and 2 3-in-1 RS-232/422/485 serial ports. The DA-820 is equipped with a 4 SATA disk interface and supports RAID 0/1/5/10 functionality. The DA-820 is specifically designed for substation applications that require precise time synchronization and adherence to the IEC 61850-3 standards. The flexible design makes the DA-820 suitable for local SCADA, environmental monitoring, video surveillance, protocol conversion, and PRP/HSR redundancy applications. In addition, the cybersecurity functions make the DA-820 an ideal solution for secure network communication applications.

The DA-820 complies with the IEC 60255 standard to enable the protection of electrical relays in a smart substation. IEC 60255 is one of the most widely used standards for testing relays and protection equipment, and compliance ensures that the DA-820 will work reliably and seamlessly with IEDs (intelligent electronic devices) as a part of a robust substation automation system.

The housing is a standard 3U, 19-inch wide, rack-mountable rugged enclosure. This robust, rack-mountable design provides the hardened protection needed for industrial environment applications.

Smart Recovery Function

The DA-820's Smart Recovery function makes it easy to troubleshoot system software errors on computers to minimize downtime. Engineers who are experts in a particular vertical market may not have enough computer domain knowledge to know how to fix operating system problems. Moxa Smart Recovery™ is an automated BIOS-level recovery system tool that allows engineers to automatically trigger OS recovery to minimize downtime.

Proactive Monitoring Function

Moxa Proactive Monitoring is a small-footprint, resource-friendly, easy-to-use utility that allows users to track a number of system parameters. Users can view the current parameter values for these key parts by simply clicking on the icons corresponding to the parameters in the user interface. User-defined key part indicators (KPIs) are used to monitor the computer's key parts. Visible and/or audio alerts are triggered automatically via relay and SNMP traps when these KPIs exceed their preset threshold values, making it extremely convenient for operators to avoid system downtime by setting up predictive maintenance tasks well in advance.

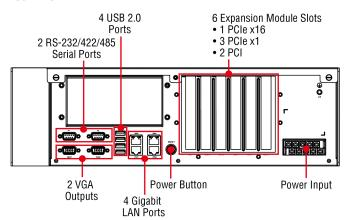


Appearance

Front View

Storage LED P1, P2 LEDS 2 USB 2.0 Ports Gigabit LAN Power LED P1, P2 LEDS 2 USB 2.0 Ports LEDS (1-4) Power LED LEDS (1-8) MOXA DA-820

Rear View



Specifications

4 2.5"

Computer

SSD/HDD Storage Trays

CPU	Intel® Celeron® Processor 1047UE (2M cache, 1.40 GHz) Intel® Core [™] i3-3217UE Processor (3M cache, 1.6 GHz) Intel® Core [™] i7-3555LE Processor (4M cache, up to 3.20 GHz) Intel® Core [™] i7-3612QE Processor (6M cache, up to 3.10 GHz)
System Chipset	Mobile Intel® QM77 Express Chipset
Graphics Controller	Intel® HD Graphics 4000 (integrated)
System Memory Slot	SODIMM DDR3/DDR3L slot x 2
DRAM	16 GB max. capacity (204-pin SODIMM x 2, each supporting unbuffered ECC DDR3 memory at 1333 and 1600 MT/s and 8 GB maximum per module)
Supported OS	Windows 7 Pro for Embedded Systems Windows Embedded Standard 7 (WS7P) 64-bit Linux Debian 7 Note: OS available by CTOS
Storage Slot	2.5-inch HDD/SSD slots x 4 CFast slot x 1

Reset

Button

Serial Port LEDs (1-2)

Computer Interface

Ethernet Ports	Auto-sensing 10/100/1000 Mbps ports (RJ45 connector) x 4
Serial Ports	RS-232/422/485 ports x 2, software selectable (DB9 male)
USB 2.0	USB 2.0 hosts x 6, type-A connectors
Expansion Slots	PCIe x1 slots x 3 PCIe x16 slot x 1 PCI slots x 2
Video Input	VGA x 2, 15-pin D-sub connector (female)

LED Indicators

System	Power x 1 Storage x 1 Programmable x 8
LAN	8 per port (10/100/1000 Mbps)
Serial	2 per port (Tx, Rx)



Serial Interface			
Baudrate	50 bps to 115.2 kbps		
Connector	DB9 male		
ESD	8 kV (level 4)		
Isolation	2 kV		
Serial Standards	RS-232/422/485		
Surge	2 kV		
Serial Signals			
RS-232	TxD, RxD, RTS, CTS, DTR, DSR, DCD, GND		
RS-422	Tx+, Tx-, Rx+, Rx-, GND		
RS-485-2w	Data+, Data-, GND		
RS-485-4w	Tx+, Tx-, Rx+, Rx-, GND		
Power Parameters			
Power Button	Reset button (front panel) ON/OFF (rear panel)		
Power Consumption	60 W (max.)		
Physical Characteristics			
Housing	Metal		
Dimensions (without ears)	361 x 440 x 133 mm (14.23 x 17.32 x 5.24 in)		
Weight	14,000 g (31.11 lb)		
Installation	19-inch rack mounting		
Environmental Limits			
Operating Temperature	Standard Models: -40 to 60°C (-40 to 140°F) Wide Temp. Models: -40 to 75°C (-40 to 167°F)		
Storage Temperature (package included)	-40 to 85°C (-40 to 185°F)		
Ambient Relative Humidity	5 to 95% (non-condensing)		
Standards and Certifications			
EMC	EN 61000-6-2/-6-4		
ЕМІ	CISPR 32, FCC Part 15B Class A		
EMS	IEC 61000-4-11 DIPs IEC 61000-4-2 ESD: Contact: 8 kV; Air: 15 kV IEC 61000-4-3 RS: 80 MHz to 1 GHz: 10 V/m IEC 61000-4-4 EFT: Power: 4 kV; Signal: 4 kV IEC 61000-4-5 Surge: Power: 4 kV; Signal: 4 kV IEC 61000-4-6 CS: 10 V IEC 61000-4-8: 20 A/m		
Power Substation	IEC 61850-3, IEEE 1613		



Protection Relay

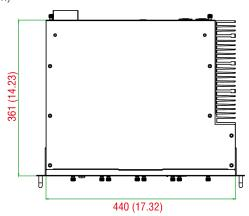
IEC 60255

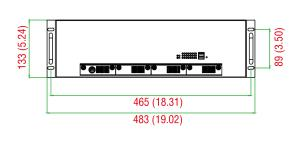
Safety	EN 60950-1, IEC 60950-1, UL 60950-1			
Shock	IEC 60068-2-27, IEC 60870-2-2, IEC 61850-3 Edition 1.0			
Declaration				
Green Product	Rohs, Crohs, Weee			
MTBF				
Time	DA-820-C1-SP-HV-T: 193,537 hrs DA-820-C1-DP-HV-T: 222,207 hrs DA-820-C1-SP-LV-T: 283,281 hrs DA-820-C1-DP-LV-T: 288,116 hrs DA-820-C3-SP-HV-T: 193,537 hrs DA-820-C3-DP-HV-T: 222,207 hrs DA-820-C3-DP-HV-T: 222,207 hrs DA-820-C3-SP-LV-T: 283,281 hrs DA-820-C3-DP-LV-T: 288,116 hrs DA-820-C7-SP-HV-T: 191,570 hrs DA-820-C7-DP-HV-T: 219,618 hrs DA-820-C7-DP-HV-T: 219,618 hrs DA-820-C7-DP-LV-T: 240,015 hrs DA-820-C8-SP-HV: 172,182 hrs DA-820-C8-DP-HV: 194,509 hrs DA-820-C8-DP-HV: 240,015 hrs DA-820-C8-DP-LV: 285,508 hrs			
Standards	Telcordia (Bellcore) Standard TR/SR			
Warranty				
Warranty Period	3 years			
Details	See www.moxa.com/warranty			
Package Contents				
Device	1 x DA-820 Series computer			
Installation Kit	1 x rack-mounting ear			
Documentation	1 x quick installation guide 1 x warranty card			

Dimensions

Unit: mm (inch)

Note





This product requires additional modules (sold separately) to function.



Ordering Information

Model Name	CPU	Power Module	Power Input 100-240 VAC/VDC	Power Input 24-110 VDC	Operating Temp.
DA-820-C8-SP-HV	i7-3612QE	Single	✓	-	-40 to 60°C
DA-820-C8-DP-HV	i7-3612QE	Dual	✓	-	-40 to 60°C
DA-820-C8-SP-LV	i7-3612QE	Single	-	✓	-40 to 60°C
DA-820-C8-DP-LV	i7-3612QE	Dual	-	✓	-40 to 60°C
DA-820-C7-SP-HV	i7-3555LE	Single	✓	-	-40 to 60°C
DA-820-C7-SP-HV-T	i7-3555LE	Single	✓	-	-40 to 75°C
DA-820-C7-DP-HV	i7-3555LE	Dual	✓	-	-40 to 60°C
DA-820-C7-DP-HV-T	i7-3555LE	Dual	✓	-	-40 to 75°C
DA-820-C7-SP-LV-T	i7-3555LE	Single	-	✓	-40 to 75°C
DA-820-C7-DP-LV-T	i7-3555LE	Dual	-	✓	-40 to 75°C
DA-820-C3-SP-HV-T	i3-3217UE	Single	✓	-	-40 to 75°C
DA-820-C3-DP-HV-T	i3-3217UE	Dual	✓	-	-40 to 75°C
DA-820-C3-SP-LV-T	i3-3217UE	Single	-	✓	-40 to 75°C
DA-820-C3-DP-LV-T	i3-3217UE	Dual	-	✓	-40 to 75°C
DA-820-C1-SP-HV-T	Celeron 1047UE	Single	✓	-	-40 to 75°C
DA-820-C1-DP-HV-T	Celeron 1047UE	Dual	✓	-	-40 to 75°C
DA-820-C1-SP-LV-T	Celeron 1047UE	Single	-	✓	-40 to 75°C
DA-820-C1-DP-LV-T	Celeron 1047UE	Dual	-	✓	-40 to 75°C

Accessories (sold separately)

Expansion Modules

DA-IRIG-B-S-02-T	IRIG-B expansion module, PCI interface, 1 fiber IRIG-B in, 1 DB9M in/out, 1 DB9M out
DA-IRIG-B-S-04-T	IRIG-B expansion module, PCI interface, 1 fiber IRIG-B in, 1 DB9M in/out, 3 DB9M out
DA-PRP-HSR	2-port Gigabit Ethernet expansion module compliant with IEC62439-3 protocol for DA-820 Series industrial computers
DE-GX02-SFP-T	2-port 1000 Mbps fiber card, SFP slot x 2, PCIe interface (SFP module excluded)
DE-FX02-SFP-T	2-port 100 Mbps fiber card, SFP slot x 2, PCle interface (SFP module excluded)
Cables	
CBL-RG58AUBNCMF9-150	DB9 female to BNC male cable for the DA-IRIG-B-S-02-T and DA-IRIG-B-S-04-T, 1.5 m
Connectors	
Mini DB9F-to-TB	DB9 female to terminal block connector
Storage Kits	
FAN-KIT-82001	DA-820 HDD/SSD kit with heat dissipation vent for heat dispatch and lock for security
FAN-KIT-82002	DA-820 HDD/SSD kit with heat dissipation vent for heat dispatch (lock not included)
HDD-DOOR-LOCK-82001	DA-820 HDD/SSD kit with lock for security



USB Dongle Kits
USB Dongle Kit

Internal USB dongle kit installation package

Thermal Kits

DDR3-THERMAL-KIT-82001

DDR3 SDRAM thermal kit

© Moxa Inc. All rights reserved. Updated Feb 21, 2020.

This document and any portion thereof may not be reproduced or used in any manner whatsoever without the express written permission of Moxa Inc. Product specifications subject to change without notice. Visit our website for the most up-to-date product information.

